ILLINOIS' EARLY CHILDHOOD SYSTEM



THE STATE OF ILLINOIS

NUMBER OF CHILDREN 3 AND UNDER:

460,097

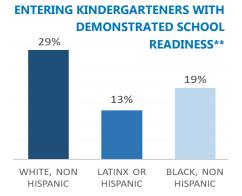
2017 CENSUS



CHILDREN UNDER 3 BELOW 200% OF THE FEDERAL POVERTY **LEVEL:**



187,085



EARLY CHILDHOOD BLOCK GRANT PREVENTION INITIATIVE

The Early Childhood Block Grant, funded by the Illinois State Board of Education (ISBE), supports high-quality, voluntary preschool for 3- and 4-year-olds, prioritizing at-risk children. A portion of the block grant is set aside for toddlers and their families, including home visiting and center based programs.

TOTAL EARLY CHILDHOOD BLOCK GRANT FUNDING (P-5):





INFANTS AND TODDLERS SERVED STATEWIDE:

14.003

FY2018

61%

INCREASE IN PREVENTION INITIATIVE FUNDING OUTSIDE OF CHICAGO SINCE FY2018

>>>> WHERE ARE WE NOW?

Recent investments have restored previous funding cuts and brought FY2020 Early Childhood Block Grant appropriations to historic levels.

HOME VISITING PROGRAMS

In home visiting programs help parents create safe, stimulating home environments for their young children. Research proves that home visiting programs raise children's literacy and high school graduation rates, improve health outcomes for children and decrease rates of child abuse and neglect.

NUMBER OF FAMILIES SERVED:

3.357

1,088 🕂 10,057

EARLY HEAD START HOME BASED

MIECHV

ISBE PI HOME VISITING

All figures are for FY2017, the last, best year of comparable publicly available data.

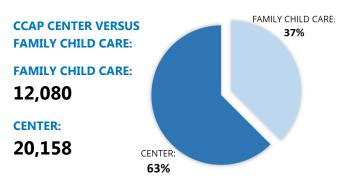
TOTAL CHILDREN

ILLINOIS' EARLY CHILDHOOD SYSTEM

CCAP INFANT/TODLER CHILD CARE


Child care programs help families living in poverty to achieve self-sufficiency by enabling them to work or study while having consistent care for their children. Research shows that high-quality child care significantly improves the school readiness of young children. Federal early head start funds approximately 4,000 infants and toddlers in predominately center based care.





>>>> WHERE ARE WE NOW?

DHS recently implemented important policy changes that will help families start and continue to receive financial help for child care programs, including decreased family co-payments, increased family income eligibility and workforce investments in scholarships and wage stipends.



AVERAGE CHILDREN SERVED PER MONTH **

FY18	120,825
FY19	118,426
FY20	130,130
(PROJ)	

CCAP FUNDING FY 2020:

\$430.6M **IN STATE GRF**



EARLY INTERVENTION

In EI, children receive a range of developmental and social-emotional services, including speech and language, occupational and physical therapies and social work services. Families also receive the coaching and support they need to further the gains their children make in therapy.





CHILDREN SERVED:

^{*} note: in a representative month

^{**} note: includes children from 6 weeks to 12 years